

www.vishay.com

Vishay

Wet Tantalum Capacitor, Assembly or Array, All-Tantalum Case, -55 °C to +125 °C Operation



INTRODUCTION

By use of the latest techniques for manufacturing, Vishay is able to offer a new range of modules giving a size and weight advantage over the well proven MC range while still retaining a very high CV rating.

The MT2 series is an epoxy resin encapsulation of hermetically sealed units to give a robust construction of long life and high reliability under military and avionic environments.

In common with all Vishay styles of tantalum case wet capacitors they are capable of handling high levels of ripple current.

The modules incorporate connected Vishay ST all tantalum style capacitors which are already fully tested to the highest standards.

Mounting is by bolting through two 3 mm clearance holes, and the units are stackable.

Metal heatsinks between the modules are recommended if the units are stacked.

APPLICATIONS

The MT2 is ideal for use in military and professional applications, including power supply "smoothing", filter networks, and timer functions.

WEIGHT

The approximate weight of a module is 40 g.

FEATURES

- · High volumetric efficiency
- Withstands high ripple current
- · Long life reliability
- · Reverse voltage capability
- Stackable
- · No silver migration problems
- Material categorization: for definitions of compliance please see www.vishay.com/doc?99912

PERFORMANCE CHARACTERISTICS

Operating Temperature: -55 °C to +125 °C

Voltage Range: $6 V_{DC}$ to $375 V_{DC}$ Capacitance Range: $27 \mu F$ to $6000 \mu F$

SPECIFICATIONS

Environmental Classification: -

Vibration: -Bump: -

Shock: -

Acceleration: Low Air Pressure: -

REVERSE VOLTAGE CAPABILITY

There shall be no continuous reverse voltage. Transient reverse voltage surges are acceptable under the following conditions.

- a. The peak reverse voltage is equal to or less than 1.5 V and the product of the peak current times the duration of the reverse transient is 0.05 As or less.
- The repetition rate of the reverse voltage surges is less than 10 Hz.

SURGE VOLTAGE

The surge voltage capability is 115 % of the voltage rating at the relevant temperature.

TEMPERATURE RANGE

The capacitor is designed for operation between -55 $^{\circ}$ C and +125 $^{\circ}$ C, with linear voltage derating above +85 $^{\circ}$ C to 66 $^{\circ}$ 6 of the rated voltage at +125 $^{\circ}$ C.

CAPACITANCE TOLERANCE

The standard capacitance tolerance is \pm 20 % although special tolerances are available by arrangement.



Vishay

APPLICATION INFORMATION

Capacitors may be operated at less than the rated voltage, resulting in significantly reduced leakage current values.

In timing circuits, or other applications where the device is subjected only to a DC voltage, the ballistic or DC capacitance will be somewhat larger than measured at 50 Hz.

The parametric information must necessarily be brief, although additional comprehensive data is available on request, and the tests tailored to customers' requirements can be made.

RELIABILITY

The MT2 range incorporates ST style capacitors which are structurally similar to and subjected to the same processes as our DLA 93026 capacitors. MTBF and FIT for the MT2 may be calculated using the Reliability Calculator on the Vishay Tantalum website. Use the MT2 series and rating, along with the appropriate application information. The construction of the MT2 module gives an ability to handle the high ripple currents at high frequencies, and extremes of temperature likely to be encountered in modern circuitry.

All capacitors are subjected to burn-in. This is to remove infant mortalities and ensure reliability. The capacitor lifetime is enhanced when the unit is subjected to a reduced ripple current, a low ambient temperature, and is externally cooled. The use of a heat sink is recommended.

STACKING

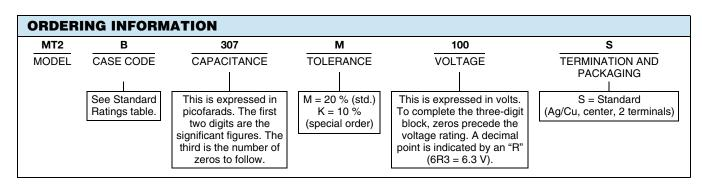
The units are suitable for stacking by use of through bolts. It is strongly recommended that a metal heat sink is used between each unit in order to eliminate the possibility of hot spots.

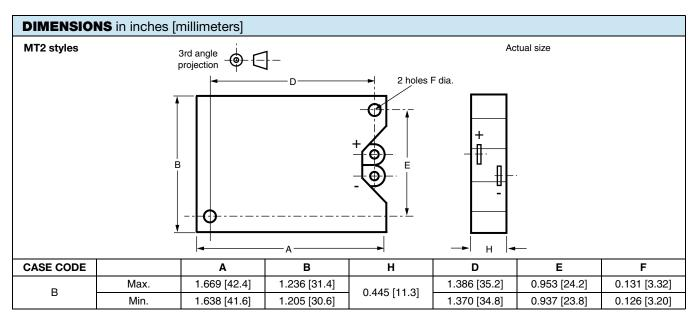
ALTERNATIVE CONSTRUCTION

Alternative constructions based on the module range with differing terminal configurations and capacitor combinations including series connected units are available.

ORDERING PROCEDURE

Example: MT2B (300 μ F, 100 V_{DC}) Vishay Part Number: MT2B307M100S







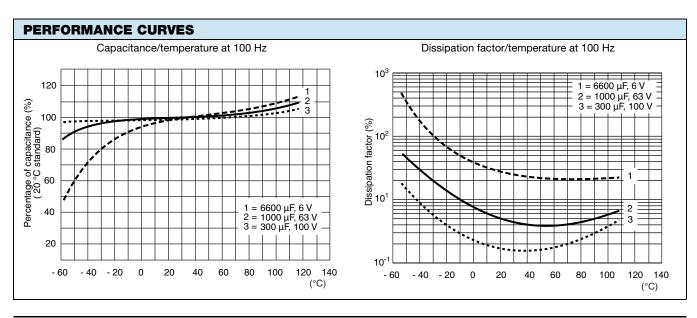
www.vishay.com

VISHAY PART	CASE	CAPACITANCE AT 100 Hz	AT 1	ON FACTOR 100 Hz (%)	IMPEDANCE AT 100 kHz (Ω)	MAX. DCL (μΑ)		A	ΔC AT 100 Hz (%)		
NUMBERS	CODE	(μ F)	20 °C	125 °C	-55 °C	20 °C	85 °C/125 °C	-55 °C		125 °C	
				AT 85 °C; 4 V _L							
MT2B608M006S	В	6000	170	170	22	18	54	-90	25	25	
			6.3 V _{DC}	AT 85 °C; 4 V	_{DC} AT 125 °C						
MT2B568M6R3S	В	5600	170	170	22	18	54	-90	25	25	
			8 V _{DC}	AT 85 °C; 5 V _E	_{OC} AT 125 °C						
MT2B508M008S	В	5000	138	138	24	21	75	-88	25	25	
			10 V _{DC}	AT 85 °C; 7 V	_{DC} AT 125 °C						
MT2B398M010S	В	3900	114	114	23	21	75	-88	25	25	
MT2B418M010S	В	4100	114	114	23	21	75	-88	25	25	
MT2B478M010S	В	4700	114	114	23	21	75	-88	25	25	
MT2B518M010S	В	5100	138	138	24	21	75	-88	25	25	
			15 V _{DC}	AT 85 °C; 10 \	_{DC} AT 125 °C						
MT2B348M015S	В	3400	103	103	25	24	96	-84	25	25	
			16 V _{DC}	AT 85 °C; 10 \	_{DC} AT 125 °C						
MT2B338M016S	В	3300	103	103	25	24	96	-84	25	25	
			20 V _{DC}	AT 85 °C; 13 \	_{DC} AT 125 °C						
MT2B248M020S	В	2350	60	60	24	24	96	-80	25	25	
MT2B278M020S	В	2700	95	95	26	24	96	-80	25	25	
MT2B268M020S	В	2600	95	95	26	24	96	-80	25	25	
			25 V _{DC}	AT 85 °C; 16 \	_{DC} AT 125 °C						
MT2B158M025S	В	1500	60	60	24	24	96	-80	25	25	
MT2B168M025S	В	1600	60	60	24	24	96	-80	25	25	
MT2B208M025S	В	1950	60	60	24	24	96	-80	25	25	
MT2B228M025S	В	2200	60	60	24	24	96	-80	25	25	
MT2B248M025S	В	2400	95	95	26	24	96	-80	25	25	
			30 V _{DC}	AT 85 °C; 20 \	_{DC} AT 125 °C						
MT2B148M030S	В	1350	45	45	30	27	108	-80	25	25	
MT2B178M030S	В	1650	40	40	30	27	108	-80	25	25	
			40 V _{DC}	AT 85 °C; 25 \	_{DC} AT 125 °C						
MT2B128M040S	В	1200	43	43	30	24	96	-75	25	25	
MT2B138M040S	В	1300	45	45	30	27	108	-80	25	25	
			50 V _{DC}	AT 85 °C; 30 \	DC AT 125 °C						
MT2B907M050S	В	900	40	40	33	27	108	-70	25	25	
MT2B118M050S	В	1100	40	40	30	27	108	-70	25	25	
			63 V _{DC}	AT 85 °C; 40 \	_{DC} AT 125 °C						
MT2B757M063S	В	750	40	40	33	27	108	-70	24	25	
MT2B827M063S	В	820	40	40	33	27	108	-70	24	25	
MT2B108M063S	В	1000	32	32	31	30	120	-72	25	25	



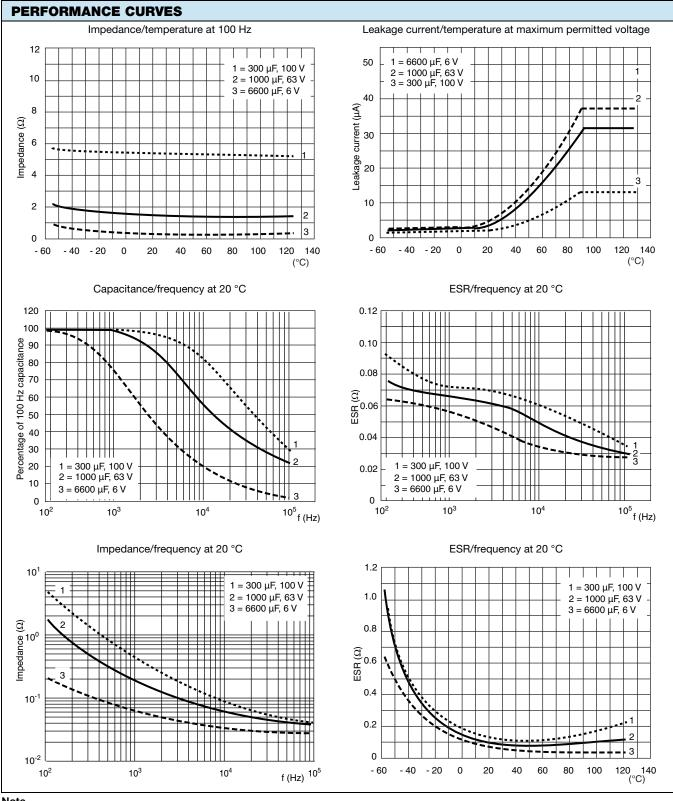
www.vishay.com

STANDARD	RATIN	GS								
VISHAY PART NUMBERS	CASE CODE	CAPACITANCE AT 100 Hz (µF)	AT 1	ON FACTOR 100 Hz (%)	IMPEDANCE AT 100 kHz (Ω)	N	IAX. DCL (μΑ)	Α	ΔC AT 100 H (%)	Iz
		(μΓ)	20 °C	125 °C	-55 °C	20 °C	85 °C/125 °C	-55 °C	85 °C	125 °C
			75 V _{DC}	AT 85 °C; 50 V	/ _{DC} AT 125 °C					
MT2B337M075S	В	330	11	13	29	9	72	-35	20	20
MT2B347M075S	В	340	11	13	29	9	72	-35	20	20
MT2B397M075S	В	390	12	13	28	9	72	-36	20	20
MT2B417M075S	В	410	17	18	30	27	108	-48	21	22
MT2B477M075S	В	470	17	18	30	27	108	-48	21	22
MT2B507M075S	В	500	17	18	30	27	108	-48	21	22
MT2B587M075S	В	580	37	37	32	30	120	-60	22	22
MT2B607M075S	В	600	37	37	32	30	120	-60	22	22
MT2B687M075S	В	680	37	37	32	30	120	-60	22	22
MT2B757M075S	В	750	40	40	33	30	120	-68	24	25
			100 V _{DC}	AT 85 °C; 65	V _{DC} AT 125 °C					
MT2B277M100S	В	270	10	12	30	9	72	-24	20	20
MT2B287M100S	В	280	11	13	36	9	72	-35	20	20
MT2B307M100S	В	300	11	13	36	9	72	-35	20	20
			125 V _{DC}	AT 85 °C; 85	V _{DC} AT 125 °C					
MT2B227M125S	В	220	8	11	42	9	72	-24	15	15
MT2B247M125S	В	235	10	12	39	9	72	-24	18	18
			150 V _{DC}	AT 85 °C; 100	V _{DC} AT 125 °C					
MT2B157M150S	В	150	20	50	23	3	25	-45	12	30
			180 V _{DC}	AT 85 °C; 120	V _{DC} AT 125 °C					
MT2B127M180S	В	120	17	43	27	3	25	-33	9	20
			225 V _{DC}	AT 85 °C; 150	V _{DC} AT 125 °C					
MT2B826M225S	В	82	15	38	36	5	30	-30	6	15
			300 V _{DC}	AT 85 °C; 200	V _{DC} AT 125 °C					
MT2B406M300S	В	40	10	25	62	3	25	-30	4	12
			375 V _{DC}	AT 85 °C; 250	V _{DC} AT 125 °C					
MT2B276M375S	В	27	10	25	75	5	25	-22	4	15



Revision: 15-May-14 4 Document Number: 42097





Note

· All performance curves are provided from historic Arcotronics module series TM datasheet information



DSS REFERENCE					
VISHAY PART NUMBER	ARCOTRONICS PART NUMBER				
MT2B276M375S	402/1/80123/005				
MT2B336M300S ⁽¹⁾	402/1/80123/004				
MT2B686M220S (1)	402/1/80123/003				
MT2B107M180S ⁽¹⁾	402/1/80123/002				
MT2B157M150S	402/1/80123/001				
MT2B227M125S	402/1/80115/011				
MT2B247M125S	402/1/80115/012				
MT2B277M100S	402/1/80114/013				
MT2B287M100S	402/1/80114/014				
MT2B307M100S	402/1/80114/015				
MT2B337M075S	402/1/80113/016				
MT2B347M075S	402/1/80113/017				
MT2B397M075S	402/1/80113/018				
MT2B417M075S	402/1/80113/019				
MT2B477M075S	402/1/80113/020				
MT2B507M075S	402/1/80113/021				
MT2B587M075S	402/1/80113/022				
MT2B607M075S	402/1/80113/023				
MT2B687M075S	402/1/80113/024				
MT2B757M075S	402/1/80113/025				
MT2B757M063S	402/1/80112/025				
MT2B827M063S	402/1/80112/026				
MT2B907M050S	402/1/80111/027				
MT2B108M063S	402/1/80112/028				
MT2B118M050S	402/1/80111/029				
MT2B128M040S	402/1/80110/030				
MT2B138M040S	402/1/80110/031				
MT2B148M030S	402/1/80109/032				
MT2B146M0303	402/1/80108/033				
MT2B1780M0233	402/1/80109/034				
MT2B178M0303	402/1/80108/035				
MT2B208M025S	402/1/80108/035				
MT2B228M025S	402/1/80108/037				
MT2B248M020S MT2B248M025S	402/1/80107/038				
	402/1/80108/039				
MT2B278M020S	402/1/80107/040				
MT2B268M020S	402/1/80107/041				
MT2B338M016S	402/1/80106/042				
MT2B348M015S	402/1/80105/043				
MT2B398M010S	402/1/80104/044				
MT2B418M010S	402/1/80104/045				
MT2B478M010S	402/1/80104/046				
MT2B508M008S	402/1/80103/047				
MT2B518M010S	402/1/80104/048				
MT2B568M6R3S	402/1/80102/049				
MT2B608M006S	402/1/80101/050				

Note

(1) Contact Vishay for availability.



Legal Disclaimer Notice

Vishay

Disclaimer

ALL PRODUCT, PRODUCT SPECIFICATIONS AND DATA ARE SUBJECT TO CHANGE WITHOUT NOTICE TO IMPROVE RELIABILITY, FUNCTION OR DESIGN OR OTHERWISE.

Vishay Intertechnology, Inc., its affiliates, agents, and employees, and all persons acting on its or their behalf (collectively, "Vishay"), disclaim any and all liability for any errors, inaccuracies or incompleteness contained in any datasheet or in any other disclosure relating to any product.

Vishay makes no warranty, representation or guarantee regarding the suitability of the products for any particular purpose or the continuing production of any product. To the maximum extent permitted by applicable law, Vishay disclaims (i) any and all liability arising out of the application or use of any product, (ii) any and all liability, including without limitation special, consequential or incidental damages, and (iii) any and all implied warranties, including warranties of fitness for particular purpose, non-infringement and merchantability.

Statements regarding the suitability of products for certain types of applications are based on Vishay's knowledge of typical requirements that are often placed on Vishay products in generic applications. Such statements are not binding statements about the suitability of products for a particular application. It is the customer's responsibility to validate that a particular product with the properties described in the product specification is suitable for use in a particular application. Parameters provided in datasheets and / or specifications may vary in different applications and performance may vary over time. All operating parameters, including typical parameters, must be validated for each customer application by the customer's technical experts. Product specifications do not expand or otherwise modify Vishay's terms and conditions of purchase, including but not limited to the warranty expressed therein.

Hyperlinks included in this datasheet may direct users to third-party websites. These links are provided as a convenience and for informational purposes only. Inclusion of these hyperlinks does not constitute an endorsement or an approval by Vishay of any of the products, services or opinions of the corporation, organization or individual associated with the third-party website. Vishay disclaims any and all liability and bears no responsibility for the accuracy, legality or content of the third-party website or for that of subsequent links.

Except as expressly indicated in writing, Vishay products are not designed for use in medical, life-saving, or life-sustaining applications or for any other application in which the failure of the Vishay product could result in personal injury or death. Customers using or selling Vishay products not expressly indicated for use in such applications do so at their own risk. Please contact authorized Vishay personnel to obtain written terms and conditions regarding products designed for such applications.

No license, express or implied, by estoppel or otherwise, to any intellectual property rights is granted by this document or by any conduct of Vishay. Product names and markings noted herein may be trademarks of their respective owners.